Student Information System



What will you learn here?

- What is SIS?
- Where to get login data and how do I log in?
- What is the news bar?
- How to edit personal information?
- How to look up courses?
- How to register for courses?
- Why are some courses different colour?
- Where can I see my schedule?
- How to register for exams?
- Where to find your exams results?
- Am I fulfilling all that I should?
- What is my GPA?





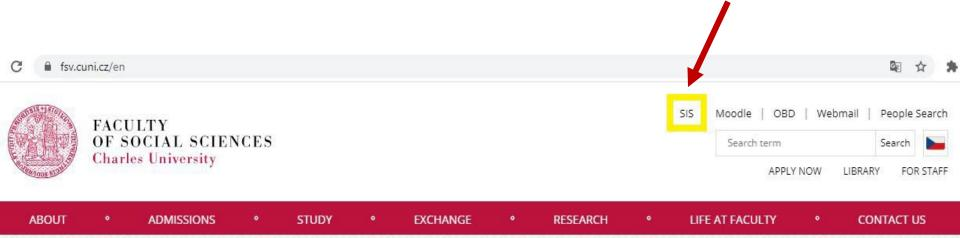
What is SIS?

SIS = Student Information System

Your main information system essential for the administration of your studies

Contains all your courses, schedule, exams, grades, etc.

Log into SIS through the Faculty website



How to log in?

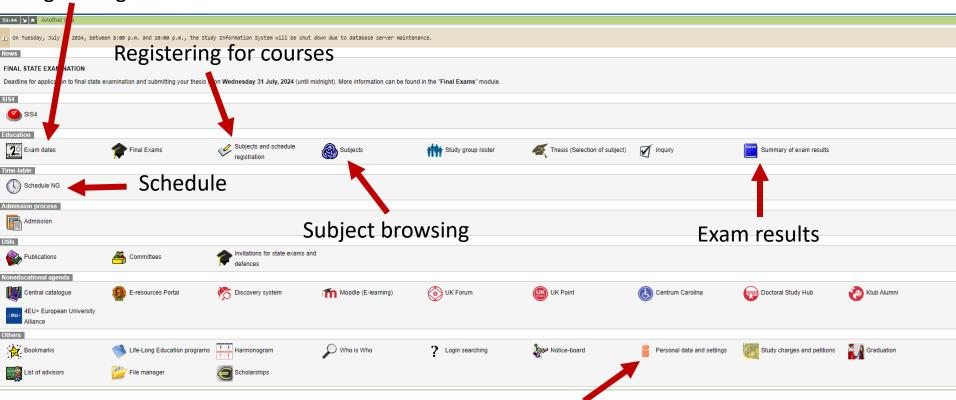
- All new students will receive login data and default password by email after their online registration for study
- An initial password required to change within 5 days at: https://ldap.cuni.cz
- 2 Types of login: name login and numerical login (personal ID number) you can use either, no difference
 personal ID number is an 8-digit, that will also be important for many other logins





Navigating the main page

Registering for exams



Personal data edits

Tip: Take some time to get familiar with the main page. There are many modules, but these six are the most important for your first year.





The top of your SIS homepage may show important news related to the system (like regular maintenance) or reminders related to the study (like thesis deadlines)



How to edit personal data?



Do you need to change your phone number, delivery address or bank account?

- Go to "Personal data" module and click "Data change"
- Don't forget that you are obligated to fill in your Czech delivery address once you have it!

Tip: We recommend checking this page after your first login to see if we have the right personal information on file and make any necessary changes.



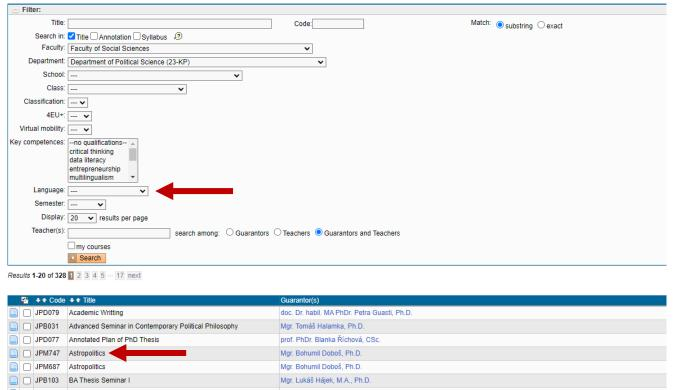


How to look up a course?

Do you need more information about a specific course?



- Go to "Subjects" module and filter based on Departments, teachers, semesters, language, etc.
- Clicking on the course title will show you the course page





Navigating a course page

On the course page, you will learn

Course teacher, credit worth, language, hours per week, pre-requisites
 Annotation, requirements, syllabus and literature (scroll down)

Guarantor: Mgr. Bohumil Doboš, Ph.D.
Teacher(s): Mgr. Bohumil Doboš, Ph.D.

When and where is it scheduled





Final test - 10%

Guaranteed by: Department of Political Science (23-KP)

How to register for courses?

Please WATCH the video with detailed instructions – registration for classes <u>HERE</u>!!!

- Registration for courses opens about 2-3 weeks before the beginning of each semester
- In module "Subjects and schedule registration", you will have an option to Enroll in courses from your study plan or choose courses outside of it







How to register for courses - tips

ENROLLMENT (STUDY PLAN) = courses from your study plan will automatically show up and you will just check the ones you want to enroll in

ENROLLMENT (MY OWN) = search the course by course code to enroll

- Consult your study plan and registration for courses with your program's coordinators and supervisors
- Degree Office is able to help students with administrative and technical issues, not advise which courses your should register for
- Registration and deregistration for/from courses after the deadline is possible only up to 6 weeks after the beginning of the semester through the particular Request form submit at Degree Office

Why are some courses different colours?

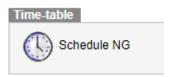
summer	6	 2/1 Ex	JPB195	Classics of Political Philosophy
summer	6	 2/1 Ex	JPB332	Economic History
summer	6	 2/0 Ex	JPB595	Justice in Politics and International Relations
summer	6	 2/0 Ex	JPM450	Electoral Systems
summer	6	 1/1 Ex	JSB474	Sociology of Sport

Green = Mandatory course
Orange = Elective course
Black = Optional course

Unsure what these categories mean? Read the <u>General study information</u> carefully to learn about different types of courses.

Where can I see my schedule?

Would you like to see your entire schedule? Go to the "Schedule" module for an overview.



You will see your classes arranged by day and time with lectures in dark blue and seminars/tutorials in light blue.

You can also check the location (room number) of the class (e.g.: B316)



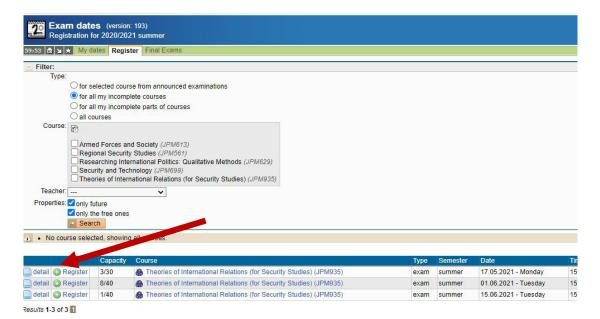
How to register for exams?

Registration for exams opens a few weeks before the exam period

Go to module "Exam dates" to see all the published dates for your enrolled courses



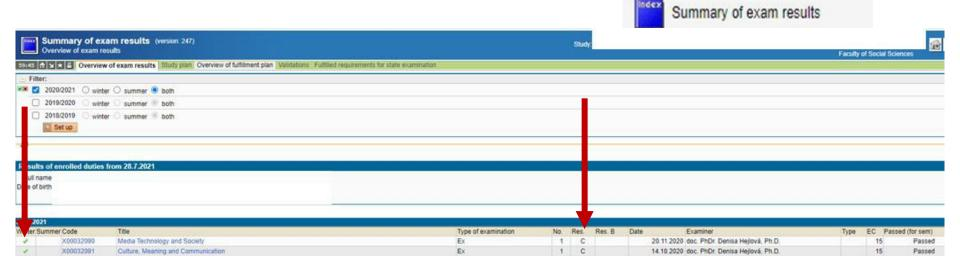
Don't see your course's exam dates?
It probably wasn't published by the teacher yet





Where to find your exam results?

To see how well you did during exams, got to module "Summary of exam results"



- Two types of course completions:
 - Grading system at the Faculty of Social Sciences A F
 - Some courses are non-graded (only Pass/Fail, no grade)

For more on grading click <u>here</u>.



What is my GPA and my credit sum?

At the bottom of the exam result page, you will find an overview of your credits:

First for the current academic year Second for the whole study

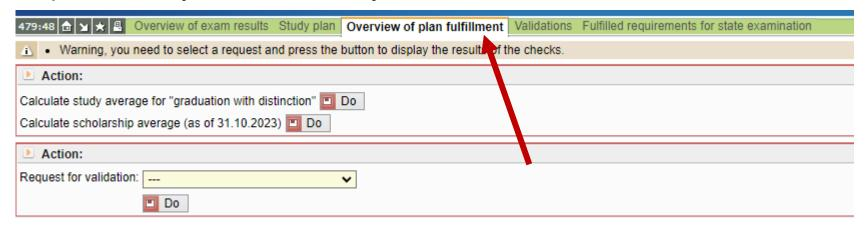


The last number is the study average = your GPA
!Remember that in Czechia, the GPA scale is from 1.0 (best) to 4.0 (worst)!



Am I fulfilling my study plan?

To see your study overview, stay in module "Summary of exam results" Under "Overview of plan fulfillment", you can check how many requirements you have already done



- In the drop down menu, select "Validation before state final examination" The system will quickly let you know what requirements you still need to take care of before finishing your degree
- This validation check is just for you it does not start any process involving the International office.

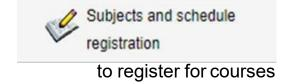


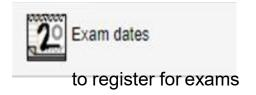
SUMMARY

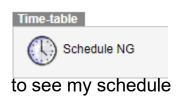
- login data new student will receive (student personal number/name login and password) on her/his personal email after the registration for the study
- link to SIS to be found on the faculty webpage
- the modules used by students in the 1st year -

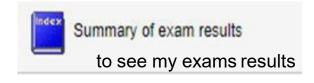














PLEASE REMEMBER!

- SIS is your best friend!
- If SIS can't help, ask the <u>International Office</u>
- Read emails you receive from us



